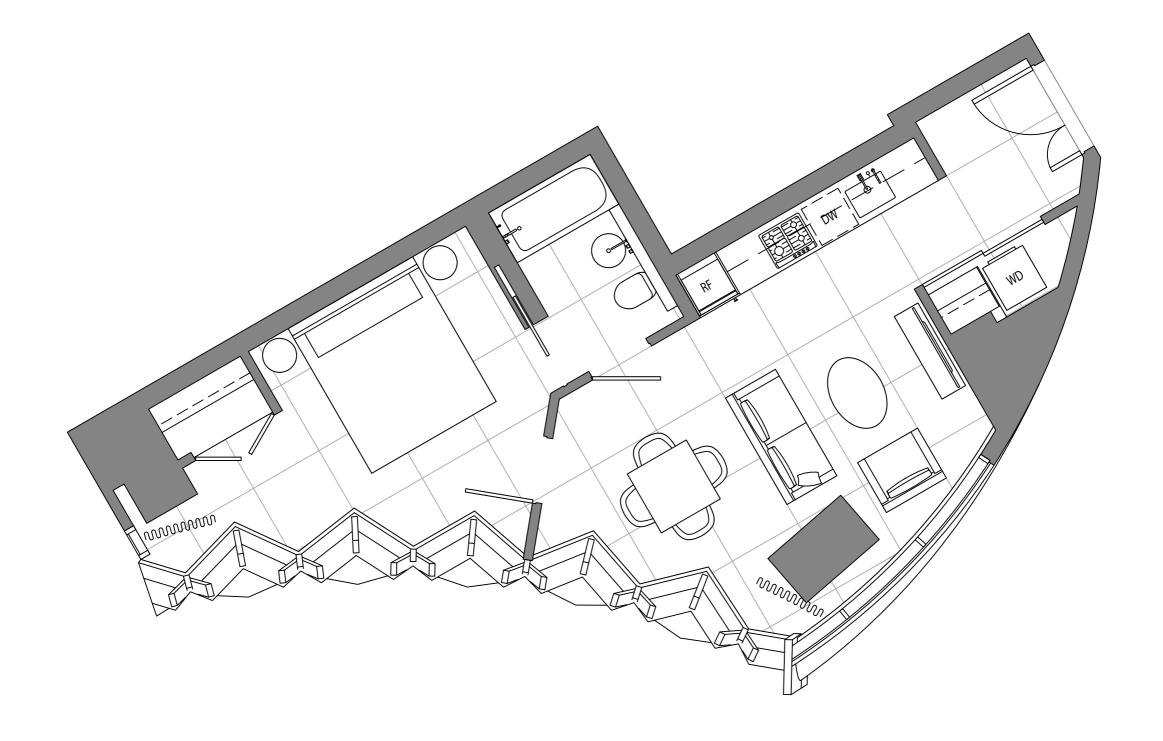
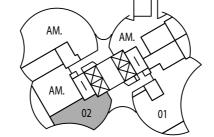



Home 502 1 Bedroom 653 sq.ft.









DIMENSIONS, SIZES, SPECIFICATIONS, LAYOUTS AND MATERIALS ARE APPROXIMATE ONLY AND SUBJECT TO CHANGE WITHOUT NOTICE. INTERIOR SQUARE FOOTAGE IS COMBINED WITH BALCONY SQUARE FOOTAGE AND INCLUDED IN TOTAL ADVERTISED SQUARE FOOTAGE OF THE HOMES. EXTERIOR WALLS, GLAZING, BALCONY FASCIA AND GUARDRAIL PATTERNING ARE APPROXIMATE AND VARY DEPENDING ON THE HOME.

PLEASE ASK SALES REPRESENTATIVE FOR DETAILS. E.&O.E.